Lawn Irrigation System Permit Information Pack



The Mayor & Council of Middletown 19 West Green Street Middletown, DE 19709-1315

Phone: 302-378-1171

Fax: 302-378-5675 www.middletown.delaware.gov

Permits&Inspections@middletown.delaware.gov

2018 International Plumbing Code

- All contractors must be licensed by the Town of Middletown.
- Please Note: All communities that have Homeowner Associations (HOA) or Architectural Committees, may require review and approval of any improvements made on the exterior of your home. Please follow your communities' rules and regulations.
- Prior to installation, a plumbing permit must be obtained from the Town of Middletown.
- Please call Miss Utility at 1-800-282-8555 or 811 prior to any digging regardless of the depth.
- The contractor and homeowner are responsible for any installations in easement areas; the Town of Middletown is not responsible for any damage that may occur to lawn irrigation systems in easement areas due to any maintenance issues that may occur in an easement area.
- All water being supplied to lawn irrigation systems must flow through the house water meter. No separate water meters or wells are permitted for lawn irrigation systems.
- 608.17.5, 2018 International Plumbing Code, Connections to lawn irrigation systems. "The potable water supply to lawn irrigation systems shall be protected against backflow by an atmospheric vacuum breaker, a pressure vacuum breaker assembly or a reduced pressure principle backflow prevention assembly. Valves shall not be installed downstream from an atmospheric vacuum breaker. Where chemicals are introduced into the system, the potable water supply shall be protected against backflow by a reduced pressure principle backflow prevention assembly."
- All exterior penetrations shall be filled or tightly caulked to prevent infestation and water infiltration within the wall assembly.
- Inspections need to be scheduled with the Town of Middletown by calling 302-378-1171; all requested inspections must be confirmed by 2:30 pm for next day inspection. Please reference your job site plumbing permit number and address. A 2-hour window, 1 hour before or 1 hour after the scheduled time of inspection is permitted for the Town of Middletown Code Officials to perform the scheduled inspection.
- Please post permits and have approved plans on site at all times prior to beginning of your project. Please have all
 permits and approved plans on site at the time of required inspections. This is to verify placement and construction
 of the project.

Cost of Lawn Irrigation Permit

\$65.00 - this includes the plan review and required inspection.

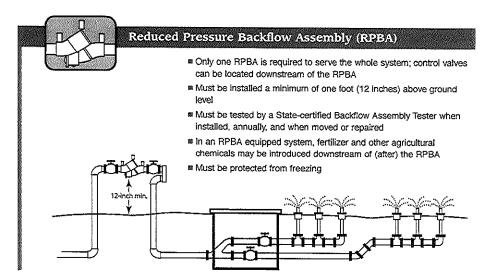
Required Inspections

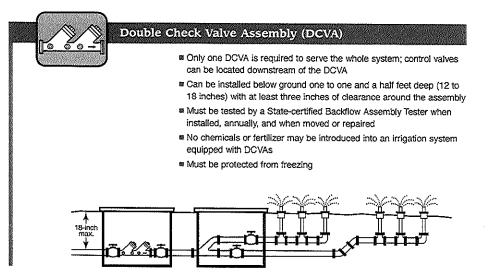
(Please call the number above to schedule inspections)

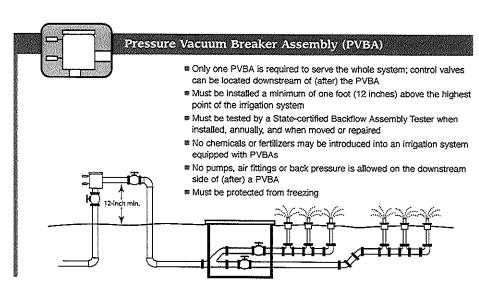
1. **Final** – Upon completion, access is required at the water connection for the system (inside the home) out to the sprinkler heads.

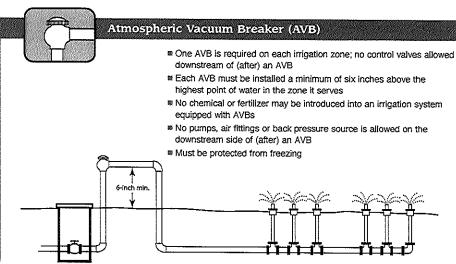
PLEASE NOTE: A final inspection is required within five (5) days of completion of the irrigation system.

The following page is an illustration to help guide you to understand backflow devices, including a plumbing permit.









Plumbing Permit **Application**



The Mayor & Council of Middletown 19 West Green Street Middletown, DE 19709

Phone: (302) 378-1171 Fax: 302-378-5675

www.middletown.delaware.gov permits&inspections@middletown.delaware.gov

JOB LOCATION:	DATE:	
Tax Parcel # [] Lot Bldg	Suite
Street No.: Street:		
Subdivision:	Section:	Code
APPLICANT (Individual Applying For Permit)		
Name:	Phone #:	
Address:	Cell #:	
City, State:	Fax #:	
Zip Code:	Email:	
Applicant's Signature:		
PROPERTY INFORMATION		
Name:	Phone #:	
Address:	Cell #:	
City, State:	Fax #:	
Zip Code:	Email:	
CONTRACTOR Middletown	n Business License #:	
Name:	Phone #:	
Address:	Cell #:	
City, State:	Fax #:	
Zip Code:	Email:	
License Holder's Signature:	License Holder's State License #:	
IMPORTANT NOTICE: It is the responsibility of the Licensed Con the Final Inspection. Failure to do so may result in penalties being		quired inspections, including
ALL APPLICABLE INFORM	ATION MUST BE FILLED OUT	
ALL APPLICABLE INFORMA BUILDING PERMIT NO.:	ATION MUST BE FILLED OUT NEW INSTALLATION	RENOVATION
BUILDING PERMIT NO.:		RENOVATION Other
BUILDING PERMIT NO.:	NEW INSTALLATION	
BUILDING PERMIT NO.: Residential	NEW INSTALLATION	
BUILDING PERMIT NO.: Residential DESCRIPTION OF JOB:	NEW INSTALLATION Commercial	
BUILDING PERMIT NO.: Residential DESCRIPTION OF JOB: Size of building drain	NEW INSTALLATION Commercial Size of soil stack	
BUILDING PERMIT NO.: Residential DESCRIPTION OF JOB:	NEW INSTALLATION Commercial	
BUILDING PERMIT NO.: Residential DESCRIPTION OF JOB: Size of building drain Size of building sewer Distance between sewer lateral and building	NEW INSTALLATION Commercial Size of soil stack Size of stack vent	
BUILDING PERMIT NO.: Residential DESCRIPTION OF JOB: Size of building drain Size of building sewer	NEW INSTALLATION Commercial Size of soil stack Size of stack vent te well	Other
BUILDING PERMIT NO.: Residential DESCRIPTION OF JOB: Size of building drain Size of building sewer Distance between sewer lateral and building Source of water supply: Public supply Private Water Heater: Size gallons Make	NEW INSTALLATION Commercial Size of soil stack Size of stack vent te well Model #	Other
BUILDING PERMIT NO.: Residential DESCRIPTION OF JOB: Size of building drain Size of building sewer Distance between sewer lateral and building Source of water supply: Public supply Private	NEW INSTALLATION Commercial Size of soil stack Size of stack vent te well Model # Fuel Source	Other
BUILDING PERMIT NO.: Residential DESCRIPTION OF JOB: Size of building drain Size of building sewer Distance between sewer lateral and building Source of water supply: Public supply Private Water Heater: Size gallons Make Location FOR NEW INSTALLATIONS, PLEASE INCLUDE THE	NEW INSTALLATION Commercial Size of soil stack Size of stack vent te well Model # Fuel Source	Other
BUILDING PERMIT NO.:	NEW INSTALLATION Commercial Size of soil stack Size of stack vent te well Model # Fuel Source	Other
BUILDING PERMIT NO.: Residential DESCRIPTION OF JOB: Size of building drain Size of building sewer Distance between sewer lateral and building Source of water supply: Public supply Private Water Heater: Size gallons Make Location FOR NEW INSTALLATIONS, PLEASE INCLUDE THE Number of fixtures Number of water heaters	NEW INSTALLATION Commercial Size of soil stack Size of stack vent Ee well Model # Fuel Source SEE (3) COPIES OF DRAIN/WASTE/VENT I	Other
BUILDING PERMIT NO.: Residential DESCRIPTION OF JOB: Size of building drain Size of building sewer Distance between sewer lateral and building Source of water supply: Public supply Private Water Heater: Size gallons	NEW INSTALLATION Commercial Size of soil stack Size of stack vent te well Model # Fuel Source	Other
BUILDING PERMIT NO.: Residential DESCRIPTION OF JOB: Size of building drain Size of building sewer Distance between sewer lateral and building Source of water supply: Public supply Private Water Heater: Size gallons Make Location FOR NEW INSTALLATIONS, PLEASE INCLUDE THE Number of fixtures Number of water heaters	NEW INSTALLATION Commercial Size of soil stack Size of stack vent Ee well Model # Fuel Source SEE (3) COPIES OF DRAIN/WASTE/VENT I	Other
BUILDING PERMIT NO.:Residential DESCRIPTION OF JOB: Size of building drain Size of building sewer Distance between sewer lateral and building Source of water supply: Public supply Prival Water Heater: Size gallons Make Location FOR NEW INSTALLATIONS, PLEASE INCLUDE THE Number of fixtures Number of water heaters Number of sewer laterals Number of water services	NEW INSTALLATION Commercial Size of soil stack Size of stack vent Ee well Model # Fuel Source SEE (3) COPIES OF DRAIN/WASTE/VENT I	Other
BUILDING PERMIT NO.:	NEW INSTALLATION Commercial Size of soil stack Size of stack vent Ee well Model # Fuel Source EEE (3) COPIES OF DRAIN/WASTE/VENT E	Only Other
BUILDING PERMIT NO.:	NEW INSTALLATION Commercial Size of soil stack Size of stack vent Ee well Model # Fuel Source EEE (3) COPIES OF DRAIN/WASTE/VENT E Cost of Materials: OFFICE USE	ONLY ection Fee: